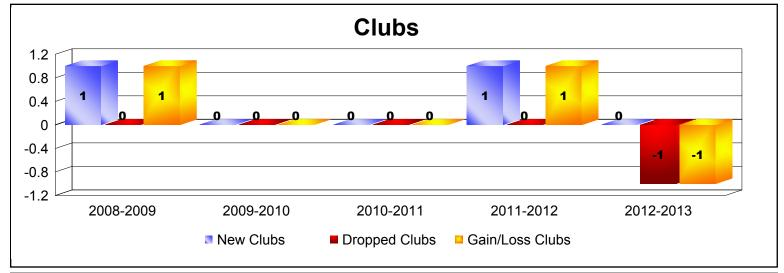
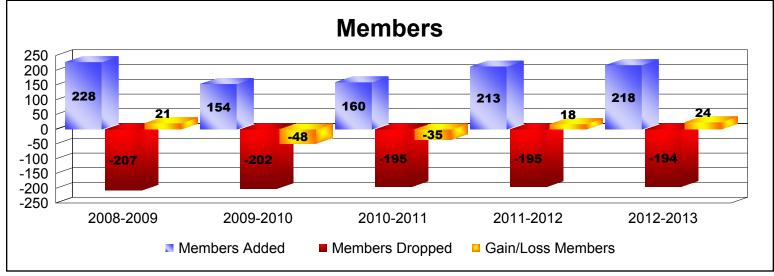
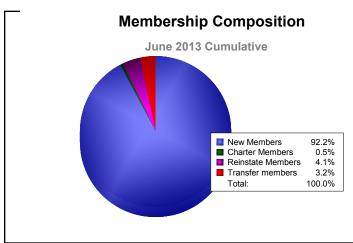
District N 2

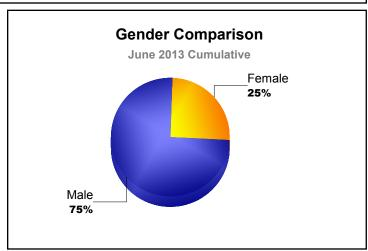
As of June 2013 Cumulative

Year	New Clubs	Dropped Clubs	Gain/ Loss Clubs	New Members	Charter Members	Reinstate Members	Transfer Members	Total Member Added	Total Members Dropped	Gain/ Loss Members
2008-2009	1	0	1	172	20	17	19	228	-207	21
2009-2010	0	0	0	135	2	8	9	154	-202	-48
2010-2011	0	0	0	128	0	16	16	160	-195	-35
2011-2012	1	0	1	150	42	7	14	213	-195	18
2012-2013	0	-1	-1	201	1	9	7	218	-194	24
Average	0	0	0	157	13	11	13	195	-199	-4









MBR0065 Page 1 of 1 9/12/2013 11:21:56AM